















8-9

- Weight: 1-20 ton,
- Highly reliable,
- Integrability in systems,
- Flexibility of usem
- Safety of use.



- Can be put into use for a short period and generates profits more quickly,
- Can enter on site at any time and quickly in action,
- Is easy to move and can be moved any time: It minimizes the supporting construction,
- The whole machines line needs few people,
- The overall price is reasonable,
- The value of second-hand can be maintained,
- The spare parts are standard and the part are guaranteed.



Y COMPACT & WHY KOMPLET



- Low maintenance and operation costs,
- Ensuring an economic value to the waste,
- Ensuring performances and characteristics of the recycled material, compared to conventional used materials,
- Ensure the protection of the nonrenewable resources and of the environment,
- Quick service and maintenance
- Reduce capital investment (saving civil construction),
- Simple operation of the equipment (easy to use).

ADVANTAGES OF USING WASTE TREATMENT MACHINES

Equipment to use on:

EXCAVATED EARTH, AND ROCKS / CONSTRUCTION AND DEMOLITION WASTE ENVIRONMENTAL DECONTAMINATION / REINFORCED CONCRETE INDUSTRIAL WASTES / GAS BETON / BITUMINOUS CONGLOMERATE SLABS AND MILLED ASPHALT / COAL, LIMESTOME, VINE POLES, CLAY AND GLASS, WOODS.

PHILOSOPHY

INNOVATIONS

Deliver products that ensure solution-oriented, customer-specific implementation of practical challenges. Worldwide: a qualified dealership network.

EASY TO USE

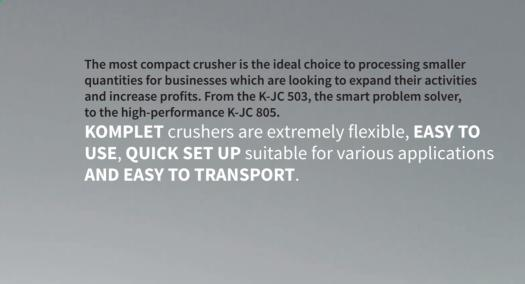
The KOMPLET range of machines are so simple to operate. Feature for feature, the KOMPLET range delivers exceptional value. Excellent design and super fast set-up will ensure your KOMPLET will be productive the minute it lands on your site.

EASY TO TRANSPORT

All KOMPLET equipment is designed to fit inside a 40ft container. This will minimise the shipping cost of your new equipment and will minimise the chance of your new equipment being damaged during transport.

SIMPLICITY / EASY TO MAINTENANCE / FUEL EFFICIENCY / USER FRIENDLY

10-11



CRUSHER







MOBILE COMPACT CRUSHER **K-JC 805**



TECHNICAL DATA

JAW CRUSHER

800x500mm (31x20")

OUTPUT POTENTIAL

UP TO 180tph / 210 US tph

CSS RANGE

20mm to 80mm (3/4" to 3-1/4")

HOPPER with GRIZZLY

3.5mc./yd

POWERUNIT

Stage V: 90kW / 120Hp Diesel Engine Tier 4Final: 90kW / 120Hp Diesel Engine Stage 3A: 90kW / 120Hp Diesel Engine

WEIGHT

18,000kgs (39,685lbs)

MOBILE COMPACT CRUSHER K-JC 503 KOMPLET.IT **JAW CRUSHER** 480x250mm (19x10") **OUTPUT POTENTIAL** UP TO 30tph / 34 US tph **CSS RANGE** 20mm to 80mm (3/4" to 3-1/4") **POWERUNIT** Stage V: 18,5kW / 25Hp Diesel Engine Tier 4Final: 18,5kW / 25Hp Diesel Engine Stage 3A: 21,5kW / 28Hp Diesel Engine **WEIGHT** 3,400kgs (7,496lbs)



CRUSHER CITY CRUSHER



18-19

KOMPLET.IT

TECHNICAL DATA

JAW CRUSHER

680x400mm (27x16")

OUTPUT POTENTIAL

UP TO 80tph / 90 US tph

CSS RANGE

20mm to 80mm (3/4" to 3-1/4")

HOPPER with GRIZZLY

2.3mc./yd

POWERUNIT

Stage V: 55kW / 74Hp Diesel Engine Tier 4Final: 55kW / 74Hp Diesel Engine Stage 3A: 61kW / 83Hp Diesel Engine

WEIGHT

9,500kgs (20,944lbs)

Can operate: with power unit or onboard generator • by connecting to an electrical mains






























WEIGHT

3.300kgs (7.275lbs)

SCREEN BOX 2200X1100mm (8X4") DOUBLE DECK SCREENER / 3 FINAL PRODUCT **OUTPUT POTENTIAL** UP TO 80tph / 90 US tph **POWERUNIT** Stage V: 18,5kW / 25Hp Diesel Engine Tier 4Final: 18,5kW / 25Hp Diesel Engine Stage 3A: 21,5kW / 28Hp Diesel Engine



SCREEN BOX

OUTPUT POTENTIAL

UP TO 30tph / 33 US tph

POWERUNIT

1.1Kw 380V 50/60HZ

WEIGHT

520kgs (1.140lbs)










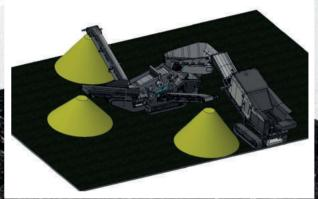
36-37

With our Shredder, Screener and Granulator we offer you a perfect bespoke solution to turn milled asphalt or slabs chunks in a new aggregate without destroying the original grain structure and without demaging bitumen coating on the stone surfacing.


RECYCLING ASPHALT PLANT


KROKODILE + KOMPATTO 5030





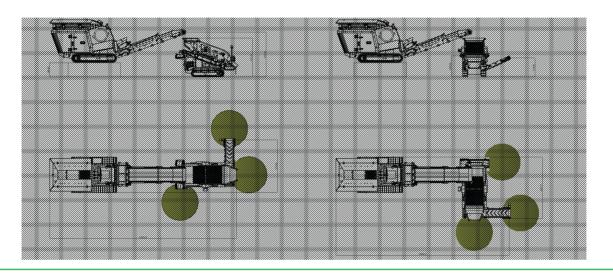
KROKODILE + KOMPATTO 5030 + GRANULATOR K-RC12

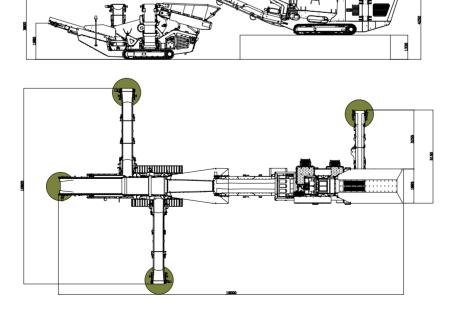


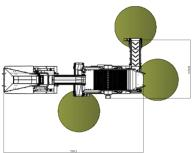


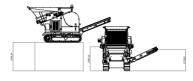
With **OUR CRUSHERS** and **SCREENERS** we offer you a **PERFECT SOLUTION** to turn all loose material into profitable and high-quality aggregate.

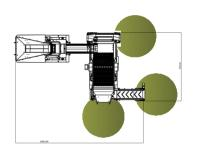


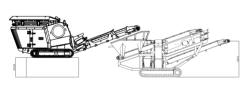


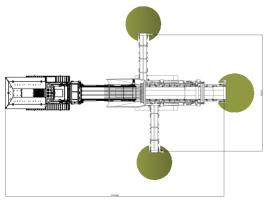


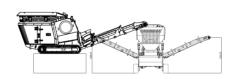


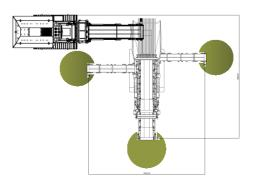












38-39



Our challange is to create high performance equipment respecting the environment through suitable solutions and effective for all applications.

"ONLY IN THIS WAY WE'RE READY TO REALISE OUR EMOTIONS."



Komplet S.p.a

Via Antonelli, 49 60012 Trecastelli (AN) – Italy

Ph +39 071 6609823 email info@komplet.it **komplet.it**

Komplet North America

749 Clawson Avenue STE 1 Hillsborough, New Jersey 08844, United States

Ph: 908-369-3340 email info@kompletamerica.com kompletamerica.com







