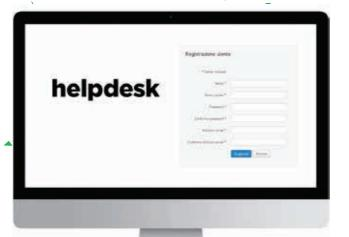
CUSTOMER SUPPORT

Always close to you.

We work with our customers to understand their equipment needs to select the product more suited to their business requirements. We believe that equipment sales are the beginning, not the end, of our relationships with customers and for this reason our support incorporates a range of services including parts, technical support, warranty and training.





Part Service

Components and parts always available and ready for the delivery all over the world.



Technical and training support

Komplet provide qualified service team to ensure that we have the ability to provide technical support when our customers need it, and to create the most profit for you in the lifecycle of the product.

Komplet warrants its new equipment to be free of defects in material or manufacture for a specified period from the date the equipment is first used.

Warranty



Komplet S.p.a Via Antonelli, 49 60012 Trecastelli (AN) – Italy

Ph +39 071 6609823 email info@komplet.it

Komplet North America

749 Clawson Avenue STE 1 Hillsborough, New Jersey 08844, United States

Ph: 908-369-3340 email info@kompletamerica.com











O)

in

#COMPACTCRUSHER

K-JC 503

K-JC 704



JAW CRUSHER 480x250mm (19x10") **OUTPUT POTENTIAL** UP TO 30tph / 34 US tph CSS RANGE 20mm to 80mm (3/4" to 3-1/4") POWERUNIT Stage V: 18,5kW / 25Hp Diesel Engine Tier 4Final: 18,5kW / 25Hp Diesel Engine Stage 3A: 21,5kW / 28Hp Diesel Engine WEIGHT 3,400kgs (7,496lbs)



JAW CRUSHER 680x400mm (27x16") **OUTPUT POTENTIAL** UP TO 80tph / 90 US tph CSS RANGE 20mm to 80mm (3/4" to 3-1/4") **HOPPER with GRIZZLY** 2.3mc./yd POWERUNIT Stage V: 55kW / 74Hp Diesel Engine Tier 4Final: 55kW / 74Hp Diesel Engine Stage 3A: 61kW / 83Hp Diesel Engine WEIGHT 12,000kgs (26,455lbs)

KOMPATTO5030

#COMPACTSCREENER

KOMPATTO221



SCREEN BOX 2200X1100mm (8X4") DOUBLE DECK SCREENER / 3 FINAL PRODUCTS **OUTPUT POTENTIAL** UP TO 80tph / 90 US tph POWERUNIT Stage V: 18,5kW / 25Hp Diesel Engine Tier 4Final: 18,5kW / 25Hp Diesel Engine Stage 3A: 21,5kW / 28Hp Diesel Engine WEIGHT 3.300kgs (7.275lbs)



SCREEN BOX 2750X1150mm (8X4") DOUBLE DECK SCREENER / 3 FINAL PRODUCTS Ability to convert from 3 to 2 waysplit **OUTPUT POTENTIAL** UP TO 280tph / 308 US tph POWERUNIT Stage V: 44kW / 60Hp Diesel Engine Tier 4Final: 44kW / 60Hp Diesel Engine Stage 3A: 36kW / 47Hp Diesel Engine WEIGHT 12.000kgs (26.455lbs)

KOMPATTO104

18,000kgs (39,685lbs)

K-JC 805

JAW CRUSHER

CSS RANGE

POWERUNIT

3.5mc /vd

WEIGHT

800x500mm (31x20")

OUTPUT POTENTIAL

UP TO 180tph / 210 US tph

20mm to 80mm (3/4" to 3-1/4")

Stage V: 90kW / 120Hp Diesel Engine

Tier 4Final: 90kW / 120Hp Diesel Engine

Stage 3A: 90kW / 120Hp Diesel Engine

HOPPER with GRIZZLY



SCREEN BOX 3000X1200mm (10X4") DOUBLE DECK SCREENER / 3 FINAL PRODUCTS **OUTPUT POTENTIAL** UP TO 250tph / 275 US tph POWERUNIT Stage V: 44kW / 60Hp Diesel Engine Tier 4Final: 44kW / 60Hp Diesel Engine Stage 3A: 36kW / 47Hp Diesel Engine WEIGHT 7.000kgs (15.432lbs)

CITY CRUSHER

LEM4825



JAW CRUSHER 680x400mm (27x16") **OUTPUT POTENTIAL** UP TO 80tph / 90 US tph CSS RANGE 20mm to 80mm (3/4" to 3-1/4") **HOPPER with GRIZZLY** 2.3mc./vd POWERUNIT Stage V: 55kW / 74Hp Diesel Engine Tier 4Final: 55kW / 74Hp Diesel Engine Stage 3A: 61kW / 83Hp Diesel Engine WEIGHT 9,500kgs (20,944lbs)



JAW CRUSHER 480X250mm (19X10") **OUTPUT POTENTIAL** UP TO 30tph /34 US tph **CSS RANGE** 20mm to 80mm (3/4" to 3 1/4") POWERUNIT 7.5kW 380V 50/60hZ PICK UP 18kW WEIGHT 2,050kgs (4,400lbs)

DS1020/DST1020

WV2080



TROMMEL SCREEN 2000X1000mm (7X4") 2 FINAL PRODUCTS **OUTPUT POTENTIAL** UP TO 60tph / 66 US tph POWERUNIT Stage V: 18,5kW / 25Hp Diesel Engine Tier 4Final: 18,5kW / 25Hp Diesel Engine Stage 3A: 21,5kW / 28Hp Diesel Engine WEIGHT WITH TRACK (DST) 3.400kgs (7.496lbs) WEIGHT WITH WHEELS (DS) 3.200kgs (7.054lbs)

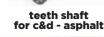
#RAP



SCREEN BOX 2000X800mm (7X3,4") DOUBLE DECK SCREENER / 3 FINAL PRODUCTS **OUTPUT POTENTIAL** UP TO 30tph / 33 US tph POWERUNIT 1.1Kw 380V 50/60HZ WEIGHT 520kgs (1.140lbs)

#SHREDDER





KOMPLET



SHAFTS 1500X2 (60")


0-45 RPM 160.000 torque **OUTPUT POTENTIAL** UP TO 200tph /220 US tph C&D/ASPHALT UP TO 20tph / 22 US tph WOOD/WASTE CSS RANGE 50mm to 150mm (3-1/4" TO 5-3/4") POWERUNIT

Stage V: 160kW / 220Hp Diesel Engine Tier 4Final: 160kW / 220Hp Diesel Engine Stage 3A: 160kW / 220Hp Diesel Engine WEIGHT

14.000kgs (29.763lbs)

With our Shredder, Screener and Granulator we offer you a perfect bespoke solution to turn milled asphalt or slabs chunks in a new aggregate without destroying the original grain structure and without demaging bitumen coating on the stone surfacing.

MT5000



HAMMER MILL 400x250mm (16x10") **OUTPUT POTENTIAL** UP TO 30tph/34 US tph **CSS RANGE** 5mm to 20mm (0,2" to 1") POWERUNIT Stage V: 18,5kW / 25Hp Diesel Engine Tier 4Final: 18,5kW / 25Hp Diesel Engine Stage 3A: 21,5kW/28Hp Diesel Engine WEIGHT 3,400kgs (7,496lbs)

M5000



HAMMER MILL 400x250mm (19x10") OUTPUT POTENTIAL UP TO 30tph /34 us tph **CSS RANGE** 5mm to 20mm (0,2" to 1") POWERUNIT 11kW 380V 50/60hz PICK UP -25kW WEIGHT 2,000kgs (4,400lbs))





CONVEYOR 7000X600mm (28'X23") **DISCHARGE HEIGHT** 2,900mm (9') POWERUNIT Stage V: 18,5kW / 25Hp Diesel Engine Tier 4Final: 18,5kW / 25Hp Diesel Engine Stage 3A: 21,5kW / 28Hp Diesel Engine WEIGHT 2.900kgs (6.394lbs)

KROKODILE + KOMPATTO 5030





